THE NEW GUIDE TO KNITTING & CROCHET

Published @ 2017 Trieste Publishing Pty Ltd

ISBN 9780649333301

The new guide to knitting & crochet by Marie Jane Cooper

Except for use in any review, the reproduction or utilisation of this work in whole or in part in any form by any electronic, mechanical or other means, now known or hereafter invented, including xerography, photocopying and recording, or in any information storage or retrieval system, is forbidden without the permission of the publisher, Trieste Publishing Pty Ltd, PO Box 1576 Collingwood, Victoria 3066 Australia.

All rights reserved.

Edited by Trieste Publishing Pty Ltd. Cover @ 2017

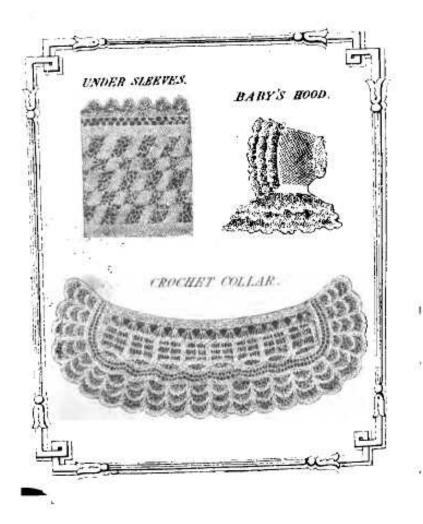
This book is sold subject to the condition that it shall not, by way of trade or otherwise, be lent, re-sold, hired out, or otherwise circulated without the publisher's prior consent in any form or binding or cover other than that in which it is published and without a similar condition including this condition being imposed on the subsequent purchaser.


www.triestepublishing.com

MARIE JANE COOPER

THE NEW GUIDE TO KNITTING & CROCHET

Trieste

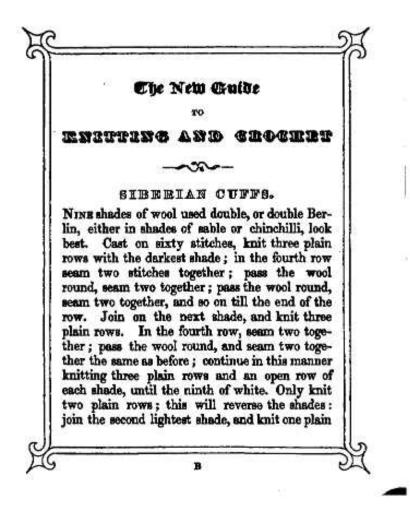




THE NEW GUIDE TO ENITTING AND CROCHET, DEDICATED BY FERMISSION. TO TR. COUNTESS OF WICKLOW. Whose kindness to the Authorees, will ever be remembered with grateful feelings of respect, By her most obedient servant, MARIE JANE COOPER. -0630-PREPACE. I venture to publish THE NEW COLDE TO KANTTING AND CROCKET, believing it will prove both instructive and amusing to those Ladies, whose tasts leads them to such pursuits. The Authorese being practically acquainted with these Arts, she warrants them correct, and trusts they will meet with a favourable reception by the Public, and be found a useful appendage to every work-table. HASTINGS, January 1847.



INDEX.	
Page Baby's Hood	Page A very profip Pringe
(3 12. 3) (3)	III IE T. A Brioche, or Turkish Oushion 51 A very elajant Bay



THE NEW GUIDE TO

2

row and one open row ; two plain rows ; continue knitting one plain row, one open row, and two plain rows of each shade ; it will then correspond in appearance with the other side ; then sew the two edges together, and let the join come in the centre of the wrong side, and it will look as though knit double.

LEAF PATTREE FOR A PIECUSHION.

Cast on each needle forty-five stitches, fifteen for each pattern. First round—pass the thread in front, purl two, knit one, taking the back part of the loop; purl two, slip one, knit one, and bring the slipped stitch over the last knit, knit six, bring the thread forward; knit one; continue this till the round is completed. Second round—thread before, purl two, knit one, taking the back part of the loop; purl two, slip one, and cast the slipped over; knit the remaining stitches plain; in the first row you have increased one stitch in every fifteen; the second brings them to the original number; knit these rounds alternately, making the holes (which occur in every